The 0.44mm Even Bezel Video Wall using LG's leading display technology, creates a virtually seamless view with vivid color throughout the assembled large screen. Also, equipped with an external power box, it is more optimal for Mission Critical Environment, where continuous, stable and reliable power supply is required for 24 hours.



Seamless Viewing Experience



Power Redundancy Support



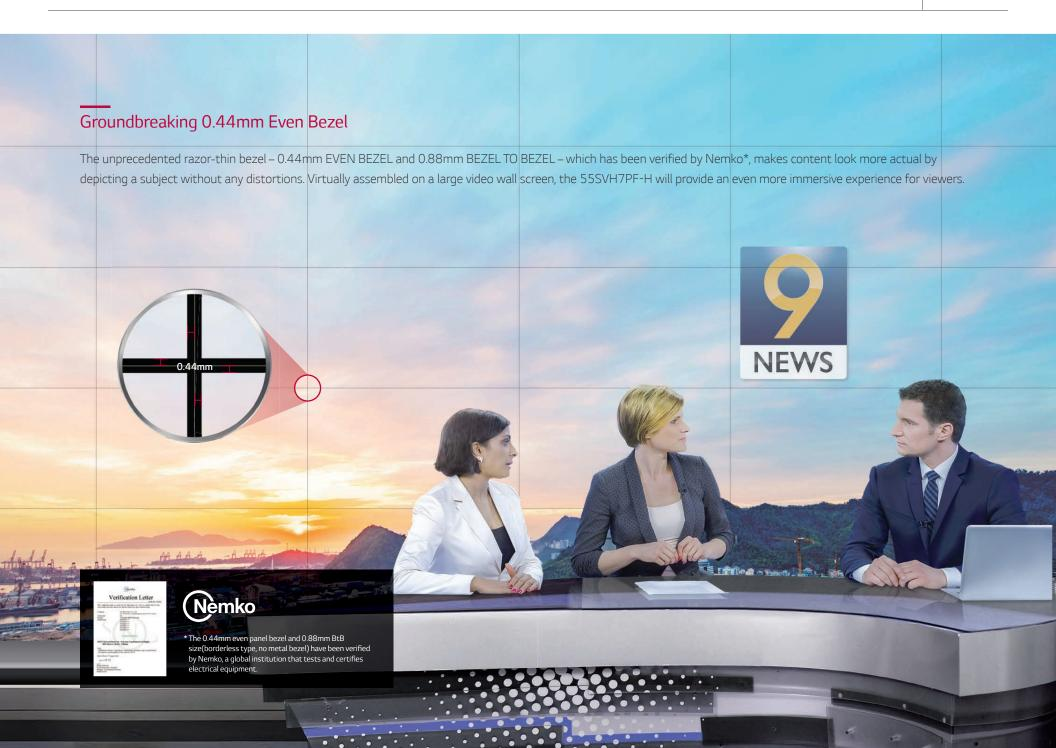
Smart Calibration



Clear View with Non-glare Panel








The 55SVH7PF-H Series is designed to ensure uninterrupted power supply with external Power Supply Units, providing users with efficiency and continuous operation. The four power modules in the external power box are hot-swappable, and each module is reserved for power redundancy to eliminate downtime and display critical information unceasingly without power failure. Also, this capability enables you to examine power function and exchange power modules easily, increasing management efficiency.

- * Power redundancy support is available in 'redundancy on' mode.
- ** An external power box operates up to 9 signage units in the length of 6 meter, and can extend 60 meter with 8 signage units operation.



Smart Calibration

Smart Calibration makes it easier to calibrate the video wall than existing sensor calibration methods. It analyzes not only the color property differences of each individual display but also those of the connected displays, reducing/eliminating the need for any additional manual color adjustments. Because it can be done in a matter of using just a remote control, the process is simple. In addition, calibration can be set to automatically occur at regular intervals and brightness can be adjusted based on the surrounding environment, always delivering you the optimum image quality.



Clear View with Non-glare Panel

Unnecessary light reflections can be annoying when watching a screen under bright conditions. The 55SVH7PF-H series has resolved such inconveniences by increasing the level of haze to 28%, which enhanced visibility and text readability.

Uniform Color Expression

In other screens, poor uniformity around the bezel boundaries can give the corners a darker appearance. However, the 55SVH7F-A has enhanced uniformity, even within the four corners of the display, to deliver vivid and consistent color throughout the screen.

Higher Viewing Angle

Large screens are usually positioned higher than human-eye level, making uniform picture quality essential for video walls. The viewing angle of the 55SVH7F-A is superior to that of conventional video walls, allowing it to display vivid colors throughout the screen without distortion – even in areas that are problematic for other large screens.

Image Gap Reduction

The 55SVH7PF-H includes an image improvement algorithm that can reduce image gaps among tiled displays when playing videos. Objects located on the bezel boundaries are adjusted for a virtually seamless viewing experience.





* Uniformity among 13 points of the screen. Results based on in-house testing Actual test results may differ depending on environment and measuring equipment



* Results based on in-house testing. Actual test results may differ depending on environment and measuring equipment.



*The "Conventional" refers to displays which do not include an image improven

Intuitive Menu Structure

The menu structure has been optimized for commercial use. It simplifies accessibility and groups similar functions together, adopting a more intuitive graphical user interface for ease of use. With this way users can avoid trial-and-error when exploring desired functions and managing displays.

Dedicated GUI For Portrait Orientation

The conventional graphical user interface was designed for landscapeoriented consumer TV applications, so the on-screen display was not optimized for screens in portrait mode. This model o sptimizes the user interface in both landscap and portrait modes, providing larger fonts sizes in a 9:16 apect ratio. This provides a more comfortable and efficient user interface for setting up and adjusting these screens in portrait mode applications.

Real-Time Care Service

Easier and faster maintenance are available with our optional cloud service solution Signage 365 Care*. It remotely manages status of displays in client workplaces for fault diagnosis and remote-control services, ensuring the stable operation of a client's business.

Daisy Chain Capability

A LAN daisy chain allows you to control and monitor video walls and even update their firmwares at once. Also, through UHD daisy chain using HDMI and DisplayPort, you can easily set up a UHD video wall without the need of DisplayPort MST or Matrox graphics card.

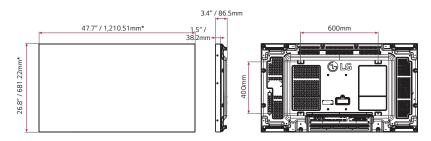






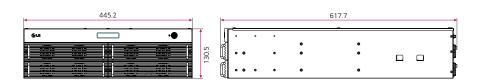


55"



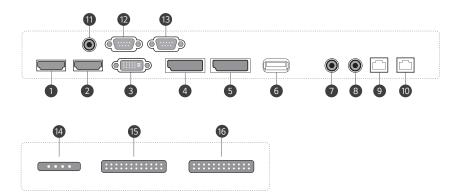
^{*} Without side seal.

External Power Box (LPLG001-FV)



CONNECTIVITY

55"

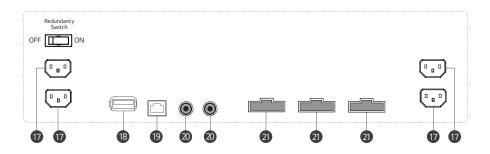


- 1 HDMI IN 1
- 2 HDMI IN 2
- 3 DVI-D IN
- 5 DP OUT 6 USB 2.0 IN
- 4 DP IN
- 8 AUDIO OUT

7 AUDIO IN

- 9 LAN IN
- 10 LAN OUT
- 11 IR IN
- 12 RS232C IN

External Power Box (LPLG001-FV)



- **13** RS232C OUT
- 14 POWER IN
- 17 AC-IN
- 15 POWER-LOOP IN
- 16 POWER-LOOP OUT

18 USB 2.0 IN

- - 20 RS232C IN (Phone jack type)
 - 21 POWER OUT

19 LAN IN



^{*} Dimensions & Jack Panels (Read/Side) may differ from the above image, so please contact LG sales team to verify before ordering.

SPECIFICATION

55SVH7PF-H

Panel	Screen Size		55"
	Panel Technology		IPS RGB
	Aspect Ratio		16.9
	Native Resolution		1,920 x 1,080 (FHD)
	Brightness (Typ.)		700 nits
	Contrast Ratio		1,2001
	Viewing Angle (H x V)		178×178
	Response Time		8 ms (G to G)
	Surface Treatment		Haze 28%
	Life Time (Typ.)		60,000 Hrs
	Operation Hours		24 Hrs
	Orientation		Landscape & Portrait
Connectivity	Input		HDMI (2), DP, DVI-D, Audio, USB
	Output		DP, Audio
	External Control		RS232C In/out, RJ45 (LAN) In/out, IR In
Mechanical Specification	Bezel Color		Black
	Bezel Width		0.44 mm (Even)
	Monitor Dimension (W x H x D)		47.7" x 26.87" x 3.4" / 1,210.5 x 681.2 x 86.5 mm
	Weight (Head)		35.7 lbs / 16.2 kg
	Carton Dimensions (W x H x D)		53.3" / 33.7" / 10.4" / 1,353 × 855 × 263 mm
	Packed Weight		51.1 lbs / 23.2 kg
	Handle		Yes
	VESA™ Standard Mount Interface		600 x 400 mm
Key Feature			Internal Memory 8GB (System 4GB, Available 4GB), Temperature Sensor, Tile Mode (Up to 15x15), UHD Daisy Chain (Up to 10x10), ISM Method, DPM Select, DPM Wake Up, Smart Energy Saving, File Play with USB, USB Cloning, Contents Scheduling, Calibration Mode, PM Mode, HDMI-CEC*, Wake on LAN, Content Rotation, No Signal Image (Up to 5MB), OPS Power Control, Scan Inversion (with Pivot Mode)
Facinamental	Environmental Operation Temperature		32°F to 104°F / 0°C to 40°C
Conditions	Operation Humidity		10% to 80%
Power	Power Supply		10/10/2007/
	Power Type		External Power Box (LPLG001-FV)
	Power Consumption	Тур.	TBD
		Max.	TBD
	Safety	IVIO.	TBD
Certification	EMC		TBD
	ErP / Energy Star		TBD
Madia alausa	Media player OPS Type Compatible		Yes (Piggyback)
Compatibility	External Media Player Attachable		Yes (MP500 / MP700)
	Content Management Software		
Software Compatibility	-		SuperSign CMS
Compatibility	Control and Monitoring Software		SuperSign Control / Control+
Accessories	Basic		Remote Controller, Power Cord, RS232C Cable, Lan Cable, DP Cable, IR Receiver, Guide Bracket, Screws, Manual, 6m Power cable
	Optional		Wall Mount (Landscape : WM-L640V, Portrait : WM-P640V), 60m Power cable

^{*} Availability may differ by equipment.



^{**} Specifications are subject to change without notice, so please contact LG sales team to verify before ordering.